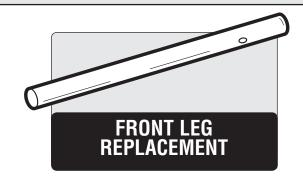


LEG REPLACEMENT INSTRUCTIONS **CHARCOAL GRILLS**

△ WARNING: GENUINE WEBER-STEPHEN REPLACEMENT PARTS MUST BE USED FOR ANY REPAIR OR REPLACEMENT. YOUR ACTIONS, IF YOU FAIL TO FOLLOW THIS PRODUCT WARNING, MAY CAUSE A STRUCTURAL FAILURE, OR FIRE RESULTING IN SERIOUS PERSONAL INJURY OR DAMAGE TO PROPERTY.


(WILL VOID ALL WARRANTY PROTECTION)

⚠ IMPORTANT NOTE: BEFORE PERFORMING ANY WORK MAKE SURE THE KETTLE IS COOL AND ALL CHARCOAL RESIDUE IS REMOVED FROM THE KETTLE BOWL AREA.



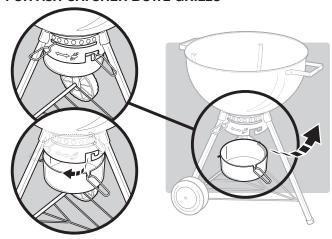


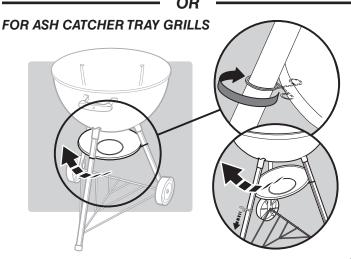
LID & GRATE REMOVAL



ASH CATCHER REMOVAL

FOR ASH CATCHER BOWL GRILLS

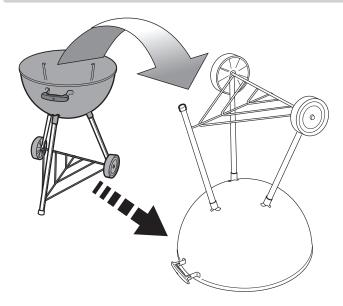




FLIP GRILL UPSIDE DOWN

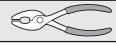


 PLACE THE ENTIRE CHARCOAL GRILL ASSEMBLY ON A NONABRASIVE SURFACE WHERE YOU CAN ACCESS ALL OF THE COMPONENTS EASILY.



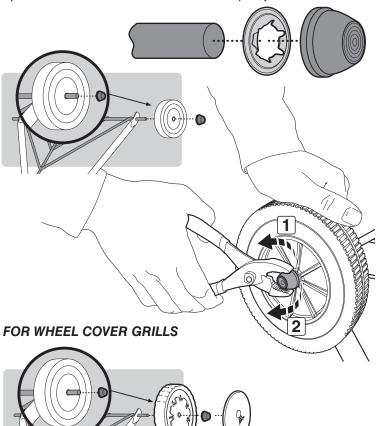
4 WHEEL REMOVAL

TOOLS NEEDED:



- PLIERS

- A) Remove the wheel hubs with a pair of pliers.
- B) Twist back and forth until the wheel hub is completely removed 1 & 2.

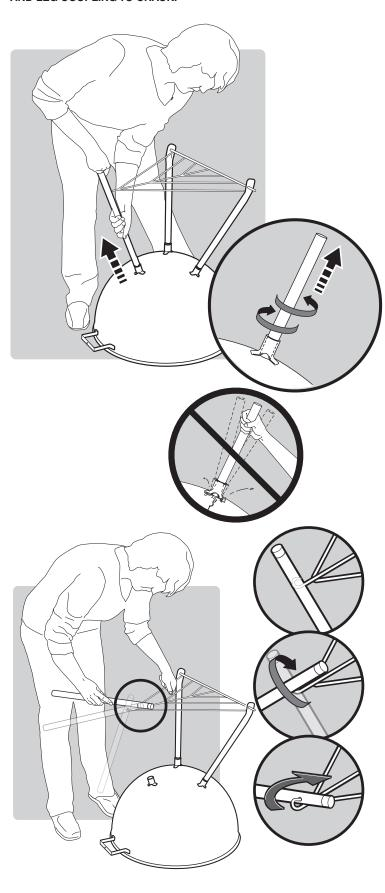


FRO

FRONT LEG REMOVAL

- A) Firmly grab the front leg, and slightly twist while pulling straight out.
- B) Remove the front leg from the triangle assembly.

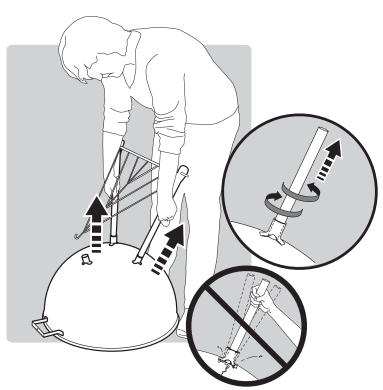
NOTE: DO NOT FORCE LEG BACK AND FORTH. THIS WILL CAUSE BOWL AND LEG COUPLING TO CRACK.



REAR WHEEL LEG REMOVAL

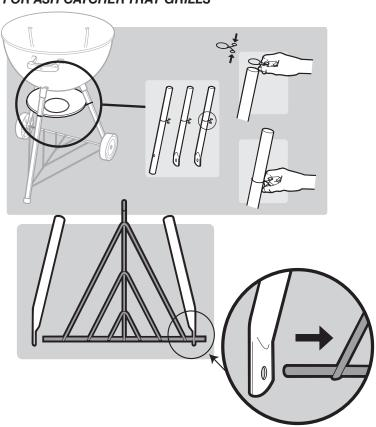
A) Firmly grab the rear wheel legs, and slightly twist while pulling straight out. **B)** Remove the rear legs and triangle assembly.

NOTE: DO NOT FORCE LEG BACK AND FORTH. THIS WILL CAUSE BOWL AND LEG COUPLING TO CRACK.

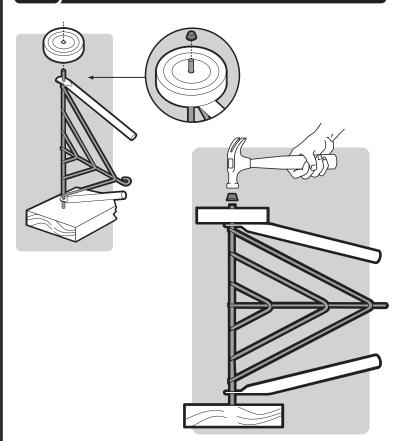


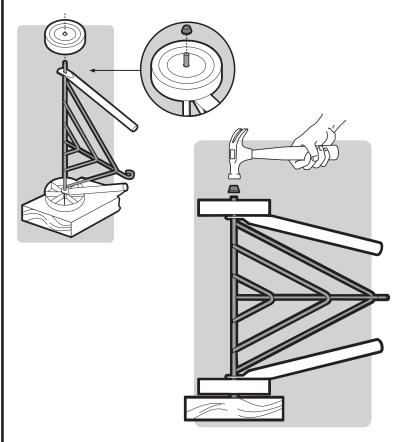
TRIANGLE INSTALLATION

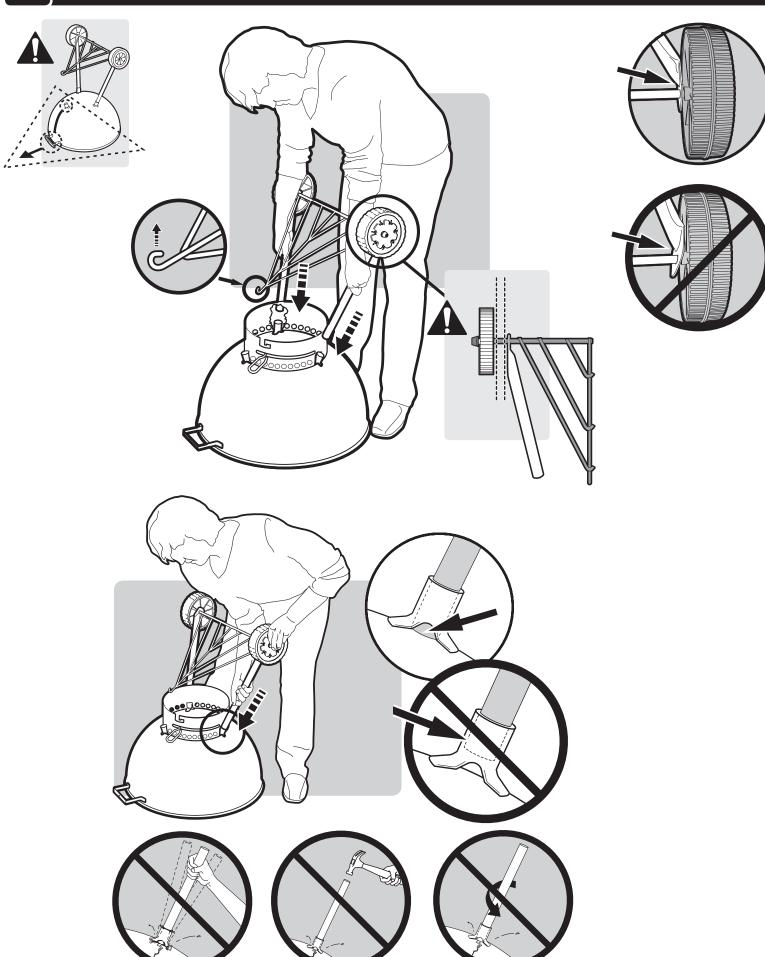
FOR ASH CATCHER TRAY GRILLS

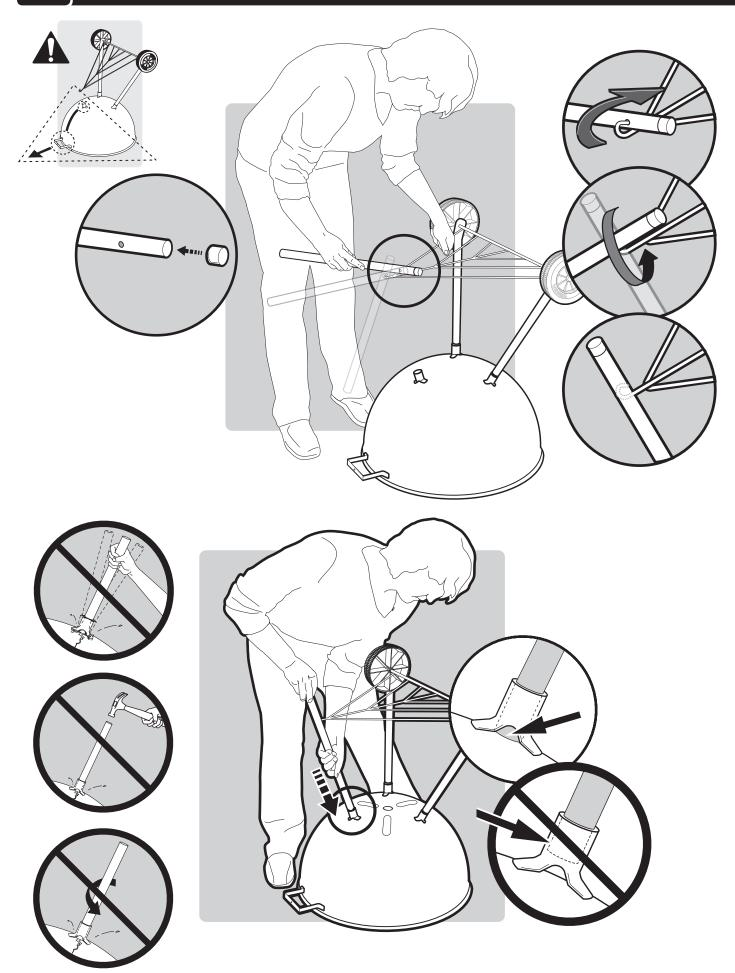


WHEEL INSTALLATION










11

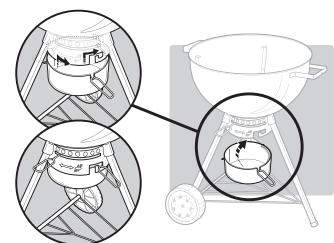
SET GRILL UPRIGHT



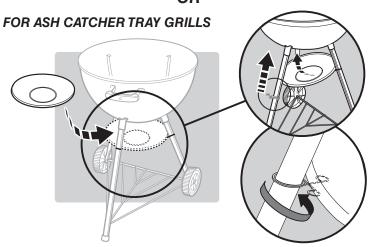
12

ASH CATCHER INSTALLATION


FOR ASH CATCHER BOWL GRILLS




OR



LID & GRATE INSTALLATION



FOR WHEEL COVER GRILLS



⚠ WARNING: Make sure that all parts are assembled and hardware is fully tightened before operating the grill. Your actions, if you fail to follow this Product Warning, may cause a structural failure, or fire resulting in serious personal injury or damage to property.

Visit



WEBER-STEPHEN PRODUCTS LLC www.weber.com®

For All of Your Grilling Needs



WEBER-STEPHEN PRODUCTS LLC Customer Service Center 1890 Roselle Road, Suite 308 Schaumburg, IL 60195

1-800-446-1071 (USA ONLY) www.weber.com®

Contact the Customer Service Representative in your area using the contact information on our website.